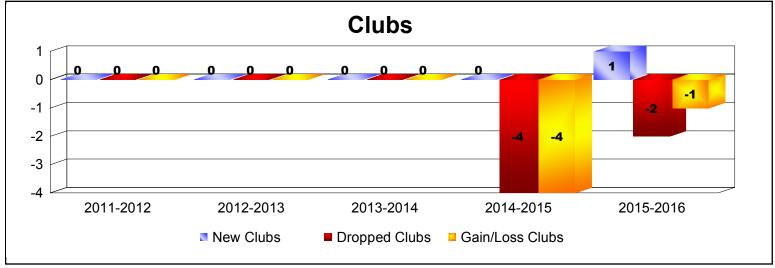
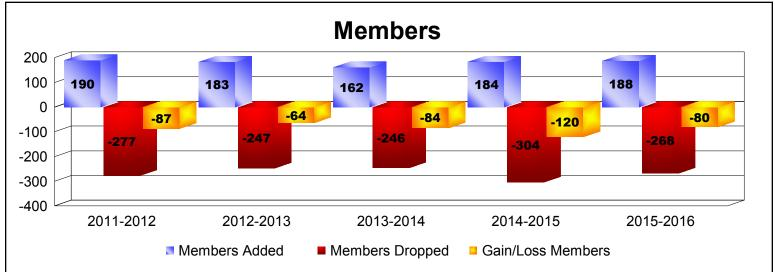
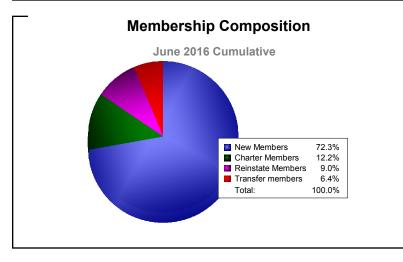
District 17 N

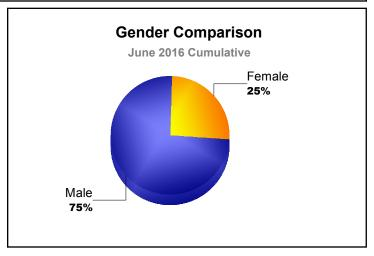
As of June 2016 Cumulative

Year	New Clubs	Dropped Clubs	Gain/ Loss Clubs	New Members	Charter Members	Reinstate Members	Transfer Members	Total Member Added	Total Members Dropped	Gain/ Loss Members
2011-2012	0	0	0	149	0	16	25	190	-277	-87
2012-2013	0	0	0	162	1	3	17	183	-247	-64
2013-2014	0	0	0	149	0	5	8	162	-246	-84
2014-2015	0	-4	-4	163	1	4	16	184	-304	-120
2015-2016	1	-2	-1	136	23	17	12	188	-268	-80
Average	0	-1	-1	152	5	9	16	181	-268	-87









MBR0065 Page 1 of 1 9/15/2016 10:45:05AM